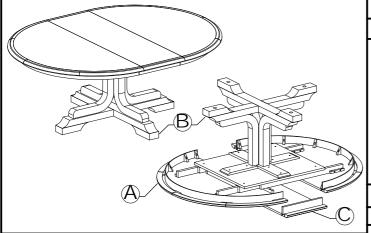
ASSEMBLY INSTRUCTIONS TORREY 60" ROUND EXTENSION DINING TABLE



PARTS CHECK LIST

CODE COMPONENTS QTY

A TABLE TOP X01

B LEG X01

C LEAF TOP X01

- PLEASE DO NOT DISCARD ANY OF THE PACKAGING UNTIL YOU HAVE CHECKED ALL THE PARTS AND THE PACKS OF HARDWARE.
- BEFORE YOU BEGIN TO ASSEMBLE YOUR NEW PIECE OF FURNITURE, PLEASE CHECK TO ENSURE THAT ALL PARTS HAVE BEEN SUPPLIED.

 \cdot FOLLOW INSTRUCTIONS CLOSELY AS DEVIATION FROM THEM MAY VOID YOUR WARRANTY AND PRESENT A POSSIBLE SAFETY RISK.

- IT IS RECOMMENDED THAT ASSEMBLY IS DONE ON A SOFT SURFACE LIKE CARPET TO AVOID ANY DAMAGE.

PERIODICALLY CHECK AND RE-TIGHTEN ANY FASTENERS. WIPE DOWN ALL SURFACES WEEKLY WITH A CLEAN CLOTH. DO NOT CLEAN ANY SURFACES WITH HARSH ABRASIVES OR CHEMICALS.

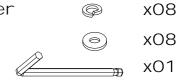
HARDWA	\RE	CHECK	LIST	
CODE	DE	SCRIPTION		QΤΥ

O1 Allen bolt

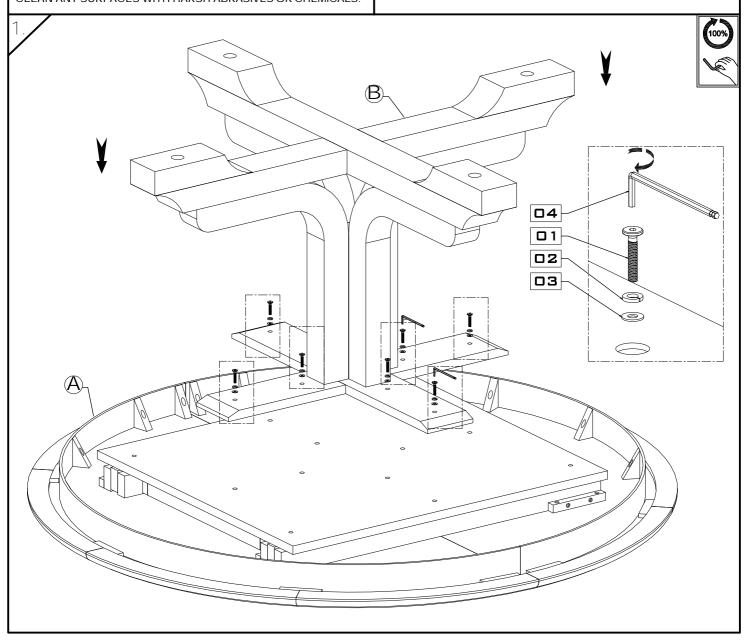
02 Spring washer

03 Flat washer

04 Allen key



80x



ASSEMBLY INSTRUCTIONS TORREY 60" ROUND EXTENSION DINING TABLE CLOSE **OPEN FINISH** ADJUST FEET LEVELERS